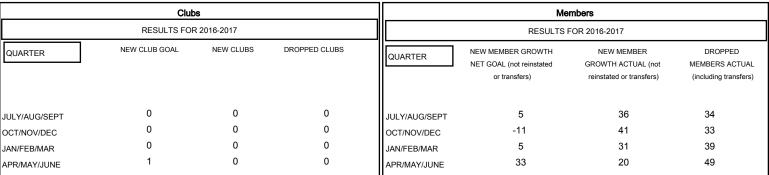


MONTHLY MEMBERSHIP PROGRESS REPORT

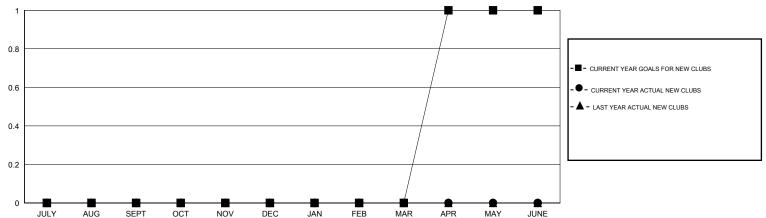
District 201T1

Results as of: 5/31/2017

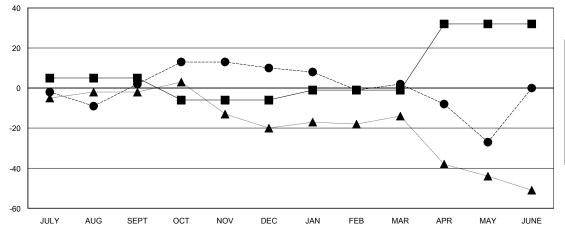




GOALS AND ACTUAL NEW CLUBS CUMULATIVE



GOALS AND ACTUAL MEMBERS CUMULATIVE



MEMBERSHIP DATA

-■- NEW MEMBER GROWTH NET GOAL	
- ● - NEW MEMBER GROWTH ACTUAL	
- ▲ - LAST YEAR MEMBERSHIP ACTUAL	

DROPPED CLUBS: 0	
DROPPED MEMBERS	
DECEASED	17
CLUB CANCELLED	0
OTHER	138
TOTAL	155

37 CLUBS OF 50 ADDED 1 OR MORE	GENDER DISTRIBUTION	
NEW MEMBERS	MALE	813 (68.03%)
	FEMALE	382 (31.97%)
CLICK HERE FOR CUMULATIVE	TOTAL FAMILY UNIT MEMBERS	

DUES

FAMILY MEMBERS PAYING HALF

231

116